## <u>15617 MEDIUM-GRAINED OLIVINE-NORMATIVE</u> ST. 9A 3.10 g <u>MARE BASALT</u>

<u>INTRODUCTION</u>: 15617 is a medium-grained, olivine-bearing mare basalt which is very vesicular (Fig. 1). The olivine includes some microphenocrysts. In chemistry the sample appears to be a magnesian member of the Apollo 15 olivine-normative mare basalt group. It is tough with porphyritic olivine macroscopically visible. 15617 was collected as part of the rake sample at Station 9A.




Figure 1. Post-original-chipping of 15617. S-71-56283

<u>PETROLOGY</u>: 15617 is an olivine-bearing, medium-grained, vesicular mare basalt (Fig. 2). Olivines are present as microphenocrysts, as small grains or inclusions in pyroxenes, and as small discrete grains. Some larger pyroxenes are twinned and zoned. Dowty et al. (1973b) described 15617 as an olivine-microgabbro "similar to 15613". They reported a mode of 56% pyroxene, 24% plagioclase, 11% olivine, 6% opaques, no silica, and 2% miscellaneous. They noted it to have subradiating intergrowths of elongated pyroxene




Figure 2. Photomicrographs of 15617,2. Widths about 2 mm. a) transmitted light; b) crossed polarizers.

and plagioclase crystals. Microprobe analyses of pyroxene, olivine, plagioclase, Si-K glass, and Fe-metal were tabulated by Dowty et al. (1973c), and spinel group and ilmenite analyses were tabulated by Nehru et al. (1973). Nehru et al. (1974) included 15617 in their general discussion but gave no specific data or discussion. The mineral chemistry (Fig. 3) is typical of Apollo 15 olivine-normative mare basalts.

<u>CHEMISTRY</u>: A bulk rock analysis is listed in Table 1 and the rare earths are shown in Figure 4. A defocussed-beam microprobe analysis (Table 2) is consistent, and the low  $TiO_2$  and high MgO suggest that this sample is an Mg-rich member of the Apollo 15 olivine-normative mare basalt group.

<u>PROCESSING AND SUBDIVISIONS</u>: A single chip ,1 was originally removed (Fig. 1) and partly used to make thin sections ,2 and ,6. In 1977, ,0 was re-chipped to produce ,3 which was used for chemical analysis and to make thin section ,7. During this operation, ,0 also split into two pieces; these two pieces have a total mass of 2.28 g.

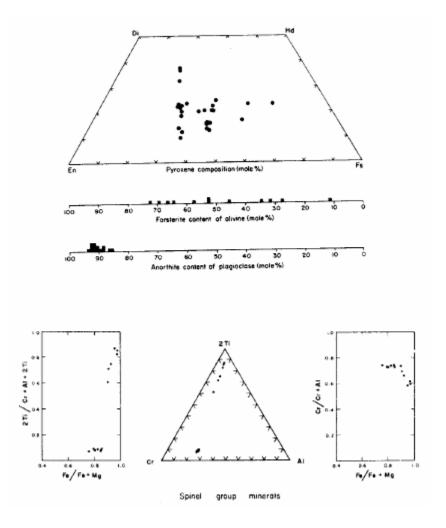



Figure 3. Chemistry of minerals in 15617 (Dowty et al., 1973b).



(a) +25 ppm (b) ∓35 ppm

Notes

References and methods: (1) Ma et al. (1978); INBA

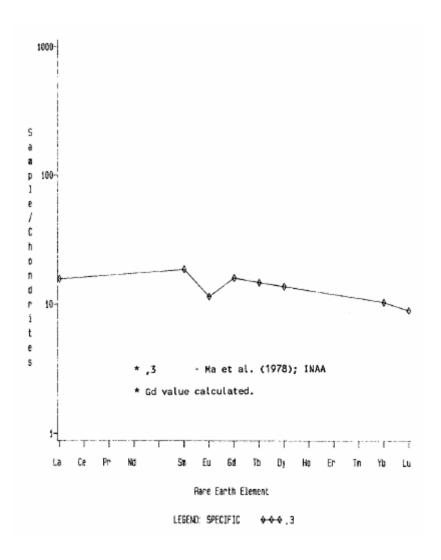


Figure 4. Rare earths in 15617.

Table 15617-2. Defocussed beam bulk analysis (Dowty et al., 1973a,b)

Wt %	SiO2 TiO2	45.7 2.03 8.0
	A1203	
	FeO	22.6
	MgO	11.8
	CaO	9.2
	Na2O	0.28
	K20	0.01
ppm	Cr	2875
	Mn	1935